

# **ESCAMBIA COUNTY**

SCHOOL SYSTEM SNAPSHOT: 2020 EDITION\* P.O. Box 307 | Brewton, AL 36427 | (251) 867-6251

Superintendent

John Knott

**Board Members** 

Willie J. Grissett, Cynthia A. Jackson, Danny Benjamin, Mike Edwards, Kevin Hoomes, David Nolin, Rev. Dr. Coleman M. Wallace, Sr.

#### By the Numbers

Schools <sup>1</sup>	12
Students/ADM <sup>2</sup>	4,268
Free & Reduced Lunch	75%
Community Eligibility Program	54%
Number of Route Buses <sup>3</sup> State-Funded Buses <sup>4</sup>	77 97%
Students Bused	3,062
Full-Time Employees  Teachers	644 298
Principals/ Assistant Principals	20
Counselors	12
Librarians	10
Other Certified Employees	5
Support Personnel	299
	Students/ADM <sup>2</sup> Free & Reduced Lunch  Community Eligibility Program  Number of Route Buses <sup>3</sup> State-Funded Buses <sup>4</sup> Students Bused  Full-Time Employees  Teachers  Principals/ Assistant Principals  Counselors  Librarians  Other Certified Employees

<sup>&</sup>lt;sup>1</sup> Schools with enrollment, including Alternative and Career Technical Education



\$3,256,719

Cost of One Month's Operation <sup>5</sup>

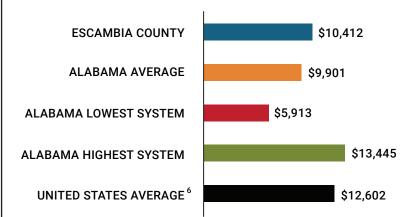


3.16

Number of Months Reserve Balance

# **Compare Your School System**

**Total Per-Pupil Expenditures (PPE)** 



# **Escambia County**

**Per Pupil Expenditures** 

Federal PPE Rank 49
State PPE Rank 18
Local PPE Rank 63



Per Pupil Expenditures among 137 systems

OVERALL SYSTEM RANK 39

 $<sup>^{\</sup>rm 2}$  Average Daily Membership

 $<sup>^{\</sup>rm 3}$  Data collected in FY16 and used for FY18 funding

 $<sup>^{\</sup>rm 4}$  Percent of school system bus fleet renewal eligible for state funding

 $<sup>^{\</sup>rm 5}$  Calculation excludes Transportation Fleet Renewal and Public School Fund Capital Outlay

 $<sup>^{\</sup>rm 6}$  2017-2018 NEA Rankings of the States

#### **School System Revenue**

#### How was your school system funded?<sup>1</sup>

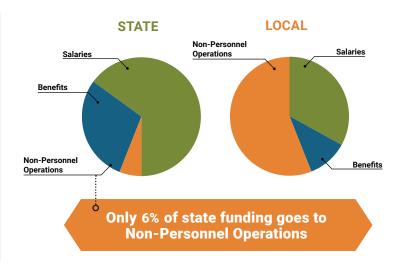


#### **School System Spending**

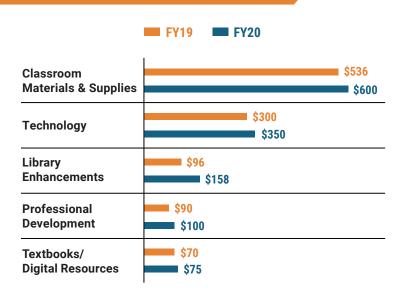
How did your school system spend state & local dollars?<sup>1</sup>

	STATE SPENDING <sup>2,3</sup>	LOCAL SPENDING <sup>2</sup>
Salaries	\$20,071,917	\$2,117,829
Benefits	\$8,725,794	\$701,817
Non-Personnel Operations	\$1,792,177	\$3,516,868
TOTAL	\$30,589,888	\$6,336,514

<sup>&</sup>lt;sup>1</sup> Revenues and expenditures may contain nominal variances



### **Instructional Support**



# Educational Advancement & Technology Fund



<sup>4</sup>These one-time supplemental funds may be used for repairs and deferred maintenance, classroom instructional supplies, insurance for facilities, transportation, technology and school safety measures.

#### **System Debt**

TOTAL DEBT<sup>5</sup> DEBT PER STUDENT \$24,096,996 \$5,646

<sup>5</sup>The debt totals in system audit reports may differ due to audit adjustments



**Sally Smith, J.D.** *Executive Director* 

**Lissa Tucker, J.D.**Director of Government Relations

43 South Jackson Street Montgomery, Alabama 36104

1-800-562-0601 | AlabamaSchoolBoards.org

<sup>&</sup>lt;sup>2</sup> Does not include debt service or capital outlay

<sup>&</sup>lt;sup>3</sup> Includes 10-mill match